1002

TAGARNO

**TAGARNO** 

#### INTRODUCTION

### **TAGARNO MOVE**

Digital microscopes have become more and more popular in many industries as they reduce work pain and have endless potential in terms of inspection, analysis and connecting data and teams.

But knowing which microscope to choose can be tricky. In this brochure, we'll help you decide if TAGARNO MOVE is the right one for you.

We'll start by briefly explaining the overall benefits of a digital microscope before going into more details about what makes the TAGARNO MOVE unique and how it can help your business.

Let's get started.



### **Table of content**

1.	An introdu	uction to digital microscopes	4
	•	Find focus with autofocus	5
	•	Discuss findings with colleagues in-person or remotely	6
	•	Create consistency across inspections	6
	•	Reduce work pain	7
	•	A picture says more than a thousand words	8
2.	5 reasons	why you should choose MOVE	9
	•	Improve efficiency with flex arm installation	10
	•	Create as much room as you need	11
	•	Take your inspections to the next level	
		with advanced features and software	12
	•	Prolong product lifespan with firmware updates	13
	•	Locate magnified area with laser pointer	13
3.	5 auestior	ns to determine if MOVE is the right microscope for you	14

#### **BENEFITS OF GOING DIGITAL**

# An introduction to digital microscopes

Regardless of which model you choose, a digital microscope has a variety of benefits compared to the more traditional stereo microscope.



+ +	+ +	+ +	+ +	+ +	+ $+$	+ +	+ +	+ $+$	+ +
	+ +	+ +	+ +	+ +	+ $+$	+ $+$	+ +	+ +	+ +
	+ +	+ $+$	+ $+$	+ $+$	+ $+$	+ $+$	+ $+$	+ $+$	+ +
		- + -	- + -	- + -	- + -	- + -	- + -	- + -	- + -
	+ +	+ +	+ +	+ +	+ +	+ $+$	+ +	+ $+$	+ $+$
		+ $+$	+ $+$	+ +	+ +	+ +	+ +	+ $+$	+ +
		- +	- +	- +	- +	- +	+	- +	- +
		+ +	+ +	+ +	+ +	+ $+$	+ $+$	+ $+$	+ $+$
		+ +	+ +	+ +	+ $+$	+ $+$	+ +	+ +	+ +
		$\vdash$ $+$	+ +	$\vdash$ $+$	+ +	$\vdash$ $+$	$\vdash$ $+$	$\vdash$ $+$	$\vdash$ $+$
		+ +	+ +	+ $+$	+ +	+ $+$	+ $+$	+ +	+ $+$
		$\vdash$ $+$	+ +	$\vdash$ $+$	- +	$\vdash$ $+$	+ +	$\vdash$ $+$	$\vdash$ $+$
		+ +	+ +	+ +	+ +	+ +	+ +	+ +	+ +
		- +	- +-	- +	- +	- +-	- +	- +	- +
	+ +	+ +	+ +	+ +	+ +	+ +	+ +	+ +	+ +
	-	+	+	+	+	+	+	+	+
	+ +	+ +	+ $+$	+ +	+ +	+ +	+ +	+ +	+ +
	+ -	+ -	+ -	+ -	+ -	+ -	+ -	+ -	+ -
	+ +	+ +	+ +	+ +	+ $+$	+ $+$	+ $+$	+ $+$	+ $+$
	+ -	+ -	+ -	+ -	+ -	+ -	+ -	+ -	+ -
	+ +	+ $+$	+ +	+ $+$	+ +	+ +	+ +	+ $+$	+ $+$
	+ +	+ $+$	+ $+$	+ +	+ +	+ $+$	+ $+$	+ $+$	+ +
		- + -	- + -	- + -	- + -	- + -	+ +	- + -	- + -
	+ +	+ +	+ +	+ +	+ +	+ +	+ +	+ $+$	+ $+$
	+ +	+ +	+ +	+ +	+ +	+ $+$	+ +	+ $+$	+ +
	- +	- +	- +	- +	- +	- +	- +	- +	- +
	+ +	+ +	+ +	+ +	+ +	+ +	+ +	+ +	+ +
	+	+	+	+	+	+	+	+	+ -
	+ +	+ +	+ +	+ +	+ +	+ +	+ +	+ $+$	+ $+$
	+ -	+ -	+ -	+ -	+ -	+ -	+ -	+ -	+ -
	+ +	+ +	+ +	+ +	+ +	+ +	+ $+$	+ $+$	+ $+$
	+ +	+ +	+ +	+ +	+ +	+ +	+ +	+ +	+ +
	- +	- +-	- +	- +	- +	- +	- +	- +	- +
	+ +	+ +	+ $+$	+ +	+ +	+ +	+ +	+ +	+ +
	- +	+	+	+	+	+	+	- +	- +
	+ +	+ +	+ +	+ +	+ +	+ +	+ +	+ +	+ +
	- +	- +-	- +-	- +	- +	- +	+	- +	- +
	+ +	+ +	+ +	+ +	+ $+$	+ $+$	+ +	+ +	+ +
	- +	+	+	+	+	+	+	+	- +
	+ +	+ +	+ +	+ +	+ +	+ +	+ +	+ +	+ +
		+ +	- + -	+ +	- + -	- + -	- + -	- + -	- + -
	+ +	+ +	+ +	+ +	+ +	+ +	+ +	+ $+$	+ $+$
	+ -	+ $+$	+ $+$	+ $+$	+ +	+ +	+ +	+ $+$	+ $+$
	+ 1	+	-	+	+	-	+	-	+

## Find focus with autofocus

When finding focus on a stereo microscope, both eyepieces need to be adjusted manually according to the sample. You might not consider that a time consuming task, but the minute it's eliminated, you'll notice the difference.

In comparison, a digital microscope has autofocus. It means that the microscope will automatically focus on the sample underneath the microscope, independently of your eye sight or eye level, eliminating the need for manual adjustment of the microscope.

It also means that you can keep your hands on the sample itself, turn it around while zooming in and out, either with the control box or a foot switch, for more efficient inspections.



### Discuss findings with colleagues in-person or remotely

## Create consistency across inspections

When using a monitor rather than an ocular to view a sample, it's is easy for multiple operators to inspect and discuss a sample at the same time.

If needed, the microscope live image can also be shared to remote colleagues during online meetings.

This allows everyone to have the same level of information about the sample, creating a better foundation for solving any potential issues.

Meetings can also be held immediately after a problem occurs instead of waiting for calendars to match up for a physical meeting. With presets, you'll be able to save your most used settings as a group and recall them with a press of a button.

When using presets rather than manually adjusting the microscope, you ensure that the same settings are used across all inspections.

This not only creates consistency, but is also much faster than having to adjust the microscope manually, allowing you to spend more time on the actual inspections.



+ $+$	+ +	- +	+	+ -	+ +	+	+	+	+	+	+	+	+	+	+	+	+
+ +	+ +	- +	+	+ -	+ +	+	+	+	+	+	+	+	+	+	+	+	+
+ +	+ $+$	- +	+	+ -	+ +	+	+	+	+	+	+	+	+	+	+	+	+
+ +	+ $+$	- +	+	+ -	+ +	+	+	+	+	+	+	+	+	+	+	+	+
+ +	+ +	- +	+	+ -	+ +	+	+	+	+	+	+	+	+	+	+	+	+
+ +	+ +	- +	+	+ -	+ $+$	+	+	+	+	+	+	+	+	+	+	+	+
+ +	+ +	- +	+	+ -	+ +	+	+	+	+	+	+	+	+	+	+	+	+

### **Reduce work pain**

Instead of bending your neck to see through an eyepiece or straining your eyes to see the sample clearly, a digital microscope allows you to sit up properly and look straight ahead at a monitor. This reduces headaches and makes you feel less tired at the end of the day.

Improving ergonomics thus not only affects your productivity, but can also significantly improve your job satisfaction and ability to attract new employees.



+	+	+	+	+	+	+	+	+	+	+	+	+	+	+	+	+	+	+	+	+
+	+	+	+	+	+	+	+	+	+	+	+	+	+	+	+	+	+	+	+	+
+	+	+	+	+	+	+	+	+	+	+	+	+	+	+	+	+	+	+	+	+
+	+	+	+	+	+	+	+	+	+	+	+	+	+	+	+	+	+	+	+	+
+	+	+	+	+	+	+	+	+	+	+	+	+	+	+	+	+	+	+	+	+
+	+	+	+		+	+	+	+	+	+		+	+	+	+	+	+	+	+	+
+	+	+	+	+	+	+	+	+	+	+	+	+	+	+	+	+	+	+	+	+


7

### A picture says more than a thousand words

More and more businesses need to document their findings during inspections. With a stereo microscope not having documentation capabilities, some try to take a photo with their phone through the eyepieces. Unfortunately, this doesn't always result in a very good photo.

In comparison, it's often as <u>simple as pressing a</u> <u>button on the control box when using a digital</u> <u>microscope.</u>

The photos can then be saved for future reference or forwarded to customers or supply chain partners if something needs to be discussed in more details.



#### **TAGARNO MOVE**

### 5 reasons why you should choose MOVE

Now, let's have a look at the specific benefits of the MOVE and examples of when this particular microscope is the perfect fit.



## Improve efficiency with flex arm installation

Thanks to its flex arm of the MOVE, the microscope can be installed over a conveyer for inline inspections.

By doing so, samples can be inspected while lying on a conveyer belt instead of being moved to a separate station for inspection. This simple change can have a great impact on how long it takes to inspect a sample and thus your overall efficiency.

While ZAP is also able to be installed in-line, MOVE is the only microscope of the two that offers advanced features, software and photo capturing capabilities without the need for a separate computer – more on that later...




## Create as much room as you need

It's also the flex arm that allows you to adjust the working depth of the MOVE to fit samples of all sizes and obtain low as well as high power magnification on one single system.

You can also easily adjust the height of the microscope using the height adjustment wheels – or simply push it out of the way when you're not using it to free up space.

All of thise combined makes MOVE a flexibile microscope that can be used on a large variety of samples and can fit on most work stations, whether that's in-line or off-line.



### Take your inspections to the next level with advanced features and software

MOVE offers a wide range of features that you do not find on the lower priced ZIP and ZAP microscopes.

The advances features that include more presets and camera settings as well as easier documentation processes are all designed to increase your efficiency by reducing the risk of user errors and eliminating repetitive tasks.

Besides the included <u>Watermark</u>, <u>Ruler</u> and <u>Focus</u> <u>stacking</u> app, you can also customize your microscope by activating licenses to additional apps, including the bestselling <u>Measurement app</u>, to perform on-screen measurements and elevate your inspections even further.



Measurement app

## Prolong product lifespan with firmware updates

By installing firmware updates, MOVE can be updated with new features as they are developed and released.

Rather than replacing the microscope if your needs change, this allows the microscope to evolve long after you've bought it, prolonging its lifespan and ensuring that you get the most out of your initial investment.

#### **BENEFIT 5**

## Locate magnified area with laser pointer

When working with bigger samples or at high magnification levels, you can lose track of what area of the sample is being displayed on the monitor.

To avoid this, activate the built-in laser pointer to point at the magnified area of the sample.

This is especially useful if you've identified a faulty area of your sample and need to rework that particular area or remove it from your batch.


#### **IN SUMMARY**

## 5 questions to determine if MOVE is the right microscope for you

- Do you need advanced features and easy documentation processes while also being able to install the microscope in–line?
- Will you be inspecting samples of varying sizes?
- Would you like to push the microscope out of the way when you're not using it due to space limitations?
- Do you want to improve your efficiency, reduce user errors and create consistency across your inspections?
- Do you want a future proof solution that can be updated with new features as they are released?

If your answer is yes to any of the above, we're confident MOVE will be a great addition to your setup.

Are you ready to get started?





#### TAGARNO

TAGARNO A/S|Finlandsvej 2|8700 Horsens|Denmark+45 7625 1111|mail@tagarno.com|www.tagarno.com